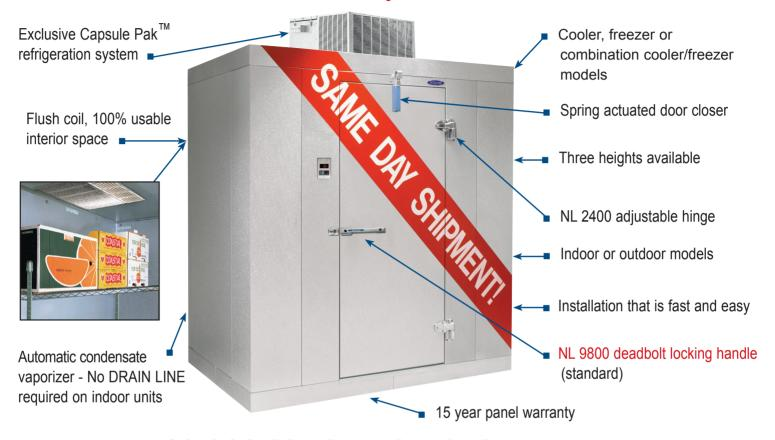
NORLAKE KOLD LOCKERT WALK-INS

SAME DAY SHIPMENT

CFC Free HFC-134a Polyurethane Insulation



10,000 Models Available to Ship the Same Day!

US Energy Independence and Security Act of 2007 compliant

- Sizes from 3'6" x 6' to 8' x 20'
- Temperatures: 35°F to 38°F, -10°F, -20°F
- Exterior finish:
 Corrosion resistant stucco embossed coated
 steel
- 26" wide self closing door
- FRP threshold







Call Today 1-800-955-5253

Combination Cooler/Freezers
Ship the Same Day!



NOR-LAKE, INCORPORATED 727 Second Street Hudson, Wisconsin 54016 800-955-5253 715-386-6149 FAX www.norlake.com

10,000 Models Available to Ship the Same Day!

The Kold Locker™ Walk-in available as ...

- Cooler, freezer or combination cooler/freezer models
- Indoor or outdoor models
- Sizes from 3'6" x 6' to 8' x 20'
- Three heights: 6'7" & 7'7" with floor; 7'4" floorless
- Capacity from 77 cubic feet to 1,000 cubic feet
- Wall or ceiling mounted Capsule Pak[™] Refrigeration Systems
- Temperatures: 35°F to 38°F, -10°F, -20°F



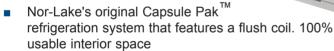
Capsule Pak™ Refrigeration Systems ...

Capsule Pak[™] Refrigeration Systems consist of a unitized system which is factory assembled, wired, charged, tested and fully equipped for insertion into a factory prepared walk-in opening. The Capsule Pak[™] system has a flush coil which keeps all components outside, allowing more storage inside.

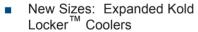
- Wall or ceiling mounted systems
- Indoor or outdoor models
- Temperatures: 35°F to 38°F, -10°F, -20°F
- Optional Remote Capsule Pak[™] Systems
- UL & C-UL Listed

The Kold Locker™ Walk-in offers you ...

- Installation that is fast and easy.
- A full 4" panel foamedin-place with CFC Free HFC-134a polyurethane insulation. Standard since 1998!
- NL 9800 deadbolt locking handle for security
- NL 2400 adjustable door hinge



Automatic condensate vaporizer. No plumbing required on indoor units



6' x 14'

8' x 12'

8' x 14'

■ Mini Kold Locker[™] Walk-ins 3'6" x 6'0" x 6'7"

and

3'6" x 7'0" x 6'7"

Similar floor space as 3 door reach-in with 20%-30% more capacity

- 5" panels available to meet CEC. Contact factory for more information
- UL Listed and CSA Approved
- NSF Certified
- MEA approved





Shelving Kits

Specially designed Shelving Kits are available for all Kold Locker[™] walk-ins.

- Quick, easy assembly
- Rigid construction
- Stronger shelves
- Flexible shelf adjustment-1" increments
- Shelving layouts utilize maximum space for storage leaving the door opening clear of end standards
 - Green Kote[™] special epoxy coated finish provides extra protection from acidic foods.





727 Second Street Hudson, Wisconsin 54016 800-955-5253 715-386-6149 FAX www.norlake.com 4/07 101624